



LOW GLARE LINEAR LED FIXTURE

CELL-XT Series

CELL-XT series LED linear lights provide highly comfortable lighting with UGR <16, distributing the light into the room without the light source being visible on most viewing angles.

They are light weight and thin profile. They are produced in various length and power versions as well as in 8 light beam versions, in 16° , 22° and 29° spot versions, in wide beam of 46° , 48° ka 60° , suitable for work environments as well as wallwashing versions.

 $\label{eq:their performance exceeds 181 \mbox{ Im / W and} has a luminous flux reaching 49536 \mbox{ Im}.$

Upon selection, they have the option of dimming and emergency lighting for up to 3 hours.

They have a maintenance factor of L80B10> 80000 hours of operation.


The CELL-XT series have a factory warranty of 5 years.



Manufactured in Greece



Dimensions



Pros

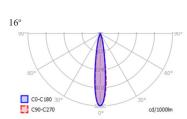
- Low working temperature
- It produces little heat compared to other types of lighting
- Requires no maintenance
- Long life 5 years warranty
- Easy installation
- High reliability
- · Excellent performance with low power consump-
- tion
- High brightness
- High color renderingInstant start immediate termination
- Instant start Inmediate termination
 It does not emit UV or IR radiation
- Does not contain mercury
- Resistance to shock and vibration


Туре	CELL-XT
Luminus Flux	2661 lm - 49536lm
Power	22W - 303W
Ambient Temperature	-30 °C - + 50 °C
Efficacy	109 - 181 lm/W
Power Factor	0,95
CRI	82 - 92
ССТ	2700K - 5000K
UGR Rating	<16
IP Rating	IP43
Body	Alluminium
Dimensions	71mm x 75mm x (1200 - 3600)mm
Weight	2.6 - 5.8 Kg
Finishing	Black or any RAL
Warranty	5 years
Compliances:	EN 60598-1:2008 +A11:2009
	EN 60598-2-2
	EN 50581
	EN 61000-3-2:2006 + A1:2009 +
	A2:2009
	EN 61547:2009
	EN 55015:2006 + A1:2007 +A2:2009
	EN 61000-3-3:2008
	EN 62471:2008
	IEC 62778
	EN 62493:2010
	2011/65/EC (Rohs)
	2009/125/EC (EuP)
	2006/95/EC (LVD)
	2004/108/EC (EMC)
	2009/125/EC (EuP)
	2006/95/EC (LVD)
	2004/108/EC (EMC)


CELL-XT Versions					
Cell-XI versions		-	-	_	-
Watt	Code	CCT	CRI	Lumen	Lm/W
	CELL-XT-120-827-101	2700	82	14400	143
120cm - 101W	CELL-XT-120-830-101	3000	82	14400	143
	CELL-XT-120-840-101	4000	82	15408	152
	CELL-XT-120-850-101	5000	82	16512	165
	CELL-XT-120-927-101	2700	92	11040	109
	CELL-XT-120-930-101	3000	92	11040	109
	CELL-XT-120-940-101	4000	92	12000	119
	CELL-XT-120-827-51	2700	82	7776	152
20cm - 51W	CELL-XT-120-830-51	3000	82	7776	152
	CELL-XT-120-840-51	4000	82	8320	163
	CELL-XT-120-850-51	5000	82	8916	175
	CELL-XT-120-927-51	2700	92	5962	117
	CELL-XT-120-930-51	3000	92	5962	117
	CELL-XT-120-940-51	4000	92	6480	127
	CELL-XT-120-827-36	2700	82	5760	160
20cm - 36W	CELL-XT-120-830-36	3000	82	5760	160
	CELL-XT-120-840-36	4000	82	8320	170
	CELL-XT-120-850-36	5000	82	6605	183
	CELL-XT-120-927-36	2700	92	4416	123
	CELL-XT-120-930-36	3000	92	4416	123
	CELL-XT-120-940-36 CELL-XT-120-827-22	4000 2700	92 82	4800 3470	133 157
20cm - 22W	CELL-XT-120-827-22 CELL-XT-120-830-22	3000	82	3470	157
	CELL-XT-120-840-22	4000	82	3713	168
	CELL-XT-120-840-22 CELL-XT-120-850-22	4000 5000	82	3980	181
	CELL-XT-120-927-22	2700	92	2661	121
	CELL-XT-120-930-22	3000	92	2661	121
	CELL-XT-120-940-22	4000	92	2892	131
	CELL-XT-240-827-202	2700	82	28800	143
240cm - 202W	CELL-XT-240-830-202	3000	82	28800	143
	CELL-XT-240-840-202	4000	82	30816	152
	CELL-XT-240-850-202	5000	82	33024	165
	CELL-XT-240-927-202	2700	92	22080	109
	CELL-XT-240-930-202	3000	92	22080	109
	CELL-XT-240-940-202	4000	92	24000	119
	CELL-XT-240-827-102	2700	82	15552	152
240cm - 102W	CELL-XT-240-830-102	3000	82	15552	152
	CELL-XT-240-840-102	4000	82	16640	163
	CELL-XT-240-850-102	5000	82	17832	175
	CELL-XT-240-927-102	2700	92	11924	117
	CELL-XT-240-930-102	3000	92	11924	117
	CELL-XT-240-940-102	4000	92	12960	127
	CELL-XT-240-827-72	2700	82	11520	160
240cm - 72W	CELL-XT-240-830-72	3000	82	11520	160
	CELL-XT-240-840-72	4000	82	12326	170
	CELL-XT-240-850-72	5000	82	13210	183
	CELL-XT-240-927-72	2700	92	8832	123
	CELL-XT-240-930-72	3000	92	8832	123
	CELL-XT-240-940-72	4000	92	9600	133
240cm - 44W	CELL-XT-240-827-44	2700	82	6940	157
240Cm - 44VV	CELL-XT-240-830-44	3000	82	6940	157
	CELL-XT-240-840-44	4000	82	7426	168
	CELL-XT-240-850-44	5000	82	7960	181
	CELL-XT-240-927-44	2700	92	5322	121
	CELL-XT-240-930-44	3000	92	5322	121
	CELL-XT-240-940-44	4000	92	5784	131


CELL-XT Versions					
Watt	Code	CCT	CRI	Lumen	Lm/W
360cm - 303W	CELL-XT-360-827-303	2700	82	43200	143
	CELL-XT-360-830-303	3000	82	43200	143
	CELL-XT-360-840-303	4000	82	46224	152
	CELL-XT-360-850-303	5000	82	49536	165
	CELL-XT-360-927-303	2700	92	33120	109
	CELL-XT-360-930-303	3000	92	33120	109
	CELL-XT-360-940-303	4000	92	36000	119
	CELL-XT-360-827-153	2700	82	23328	152
360cm - 153W	CELL-XT-360-830-153	3000	82	23328	152
	CELL-XT-360-840-153	4000	82	24960	163
	CELL-XT-360-850-153	5000	82	26748	175
	CELL-XT-360-927-153	2700	92	17886	117
	CELL-XT-360-930-153	3000	92	17886	117
	CELL-XT-360-940-153	4000	92	19440	127
360cm - 108W	CELL-XT-360-827-108	2700	82	17280	160
500CIII - 100W	CELL-XT-360-830-108	3000	82	17280	160
	CELL-XT-360-840-108	4000	82	18489	170
	CELL-XT-360-850-108	5000	82	19815	183
	CELL-XT-360-927-108	2700	92	13248	123
	CELL-XT-360-930-108	3000	92	13248	123
	CELL-XT-360-940-108	4000	92	14400	133
360cm - 66W	CELL-XT-360-827-66	2700	82	10410	157
	CELL-XT-360-830-66	3000	82	10410	157
	CELL-XT-360-840-66	4000	82	11139	168
	CELL-XT-360-850-66	5000	82	11940	181
	CELL-XT-360-927-66	2700	92	7983	121
	CELL-XT-360-930-66	3000	92	7983	121
	CELL-XT-360-940-66	4000	92	8676	131


Polar Intensity Diagram

















Wallwashing



AFOI TSIOLAKI OE Industrial Zone of Thessaloniki Greece T: +302310 798 335 F: +302310 799 868

e-mail: info@techlumen.gr www.techlumen.gr facebook.com/Techlumen

🏏 @Techlumen

in linkedin.com/company/tsiolakis-construction